


The Ultimate Guide to Organizing a Successful Billiards Chip Tournament



Introduction

Organizing a billiards chip tournament can be a challenging task, especially if you're doing it for the first time. From managing player databases to tracking match history, there are numerous aspects to consider. However, with the right tools and strategies, you can ensure a successful and enjoyable tournament for all participants. This guide will walk you through the process and highlight how Good Tourney, our online billiards chip tournament software, can make your job easier.

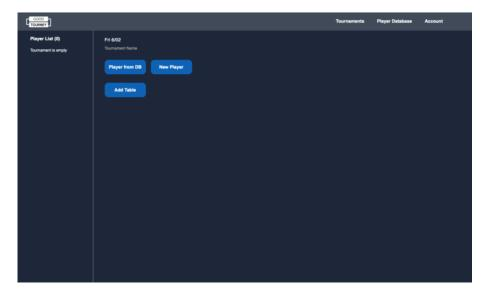


Understanding Chip Tournaments

Chip tournaments, also known as survivor tournaments, are a popular format in billiards. Each player starts with a set number of chips based on their skill level, and the goal is to be the last player standing with chips left. When the tournament starts, all the players are randomized and 2 players get placed on each table. There will be players not playing who are in the "Up Next" list. Once a match finishes and the tournament director selects a winner, the loser of the match gives up a chip and goes to the bottom of the Up Next list. The winner stays and plays the next person from the top of the Up Next list. This goes on until there is one person left.

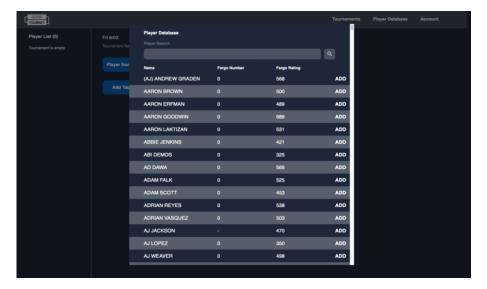
Planning Your Tournament

The first step in organizing a chip tournament is planning. Decide on the date, time, and location of the tournament. Consider the number of players you expect to participate and ensure that you have enough billiards tables to accommodate them.



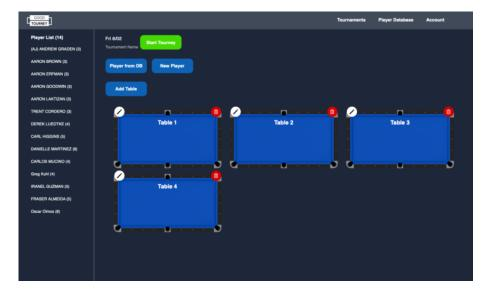
Managing Player Database

Keeping track of player information is crucial in a chip tournament. You need to know each player's name and the number of chips they start with. Good Tourney allows you to easily manage your player database. You can add, delete, or edit player information with just a few clicks.



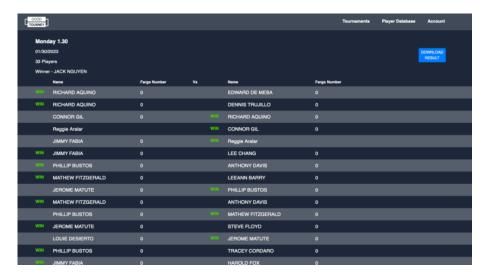
Organizing Matches

Once your tournament starts, you need to organize matches, track results, and update chip counts. Good Tourney simplifies this process. The software automatically organizes matches and updates chip counts based on the results you input. You can also view match history at any time as well as make edits to the tournament info, chip count, players, and tables.



Sharing Results

After the tournament, players will be eager to see the results. Good Tourney allows you to generate a PDF of the results, which you can share with the players. This feature not only saves you time but also provides a professional touch to your tournament.



Conclusion

Organizing a successful billiards chip tournament requires careful planning, efficient management, and attention to detail. With Good Tourney, you can streamline the process and focus more on ensuring a great experience for the players. Whether you're a seasoned tournament director or a first-timer, Good Tourney has the tools to make your tournament a success.

Address

9155 S Las Vegas Blvd Suite # 222

Las Vegas NV 89123

Contact



info@goodtourney.com



(702) 462 - 6367

Quick Links

htttact Us
ps:/
/w
www.cy Policy
.fac
eb

eb eocial k.c om ofil 2 0 e.p hp? id= 100 091 456 549 516 >

© Copyright Good Tourney 2023